Federated Learning for Biometrics Applications

Vishal M. Patel

Associate Professor

Department of Electrical and Computer Engineering



vpatel36@jhu.edu
https://engineering.jhu.edu/vpatel36/

January 11, 2022



Agenda

Part 1

- Motivation
- Federated learning
 - FedAvg
 - SplitNN
- Privacy-enhancing methods for federated learning

Part 2

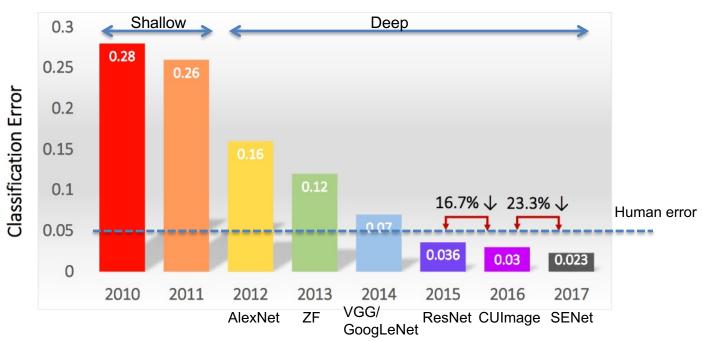
- Applications
 - Face anti-spoofing
 - Active authentication
 - Thermal to visible face synthesis
- Open problems

ImageNet Challenge

- Large Scale Visual Recognition Challenge (ILSVRC) 2017
 - 1000 object categories
 - 1.2M training images



Classification Results (CLS)



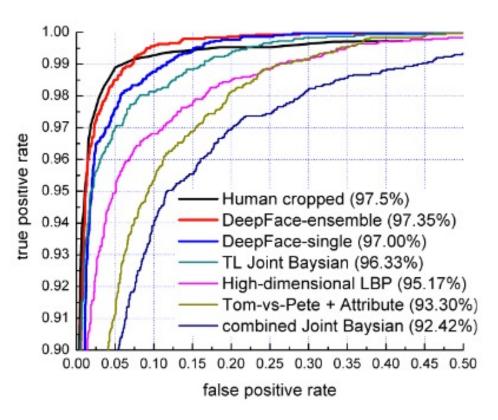
Face Recognition

- Labeled Faces in the Wild (LFW)
 - 5,749 subjects
 - 13,233 faces



Mean classification accuracies:

YI+AI (0.9983 \pm 0.0024) FRDC (0.9972 \pm 0.0029) CHTFace (0.9960 \pm 0.0025)



Training data: 4 million faces, 4000 identities (facebook)

Detectron – Facebook

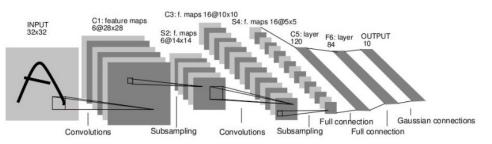
- Detectron model for object detection
 - Trained on 3.5 billion images from Instagram



https://github.com/facebookresearch/detectron

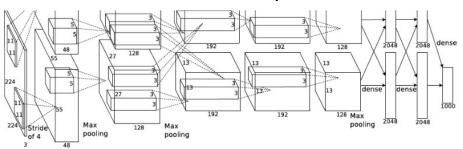
LeNet5 vs AlexNet

LeNet5 LeCun et al. 1998



- Trained on MNIST digit dataset with 60K training examples
- Sigmoid or tanh nonlinearity
- Average pooling
- Fully connected layers at the end

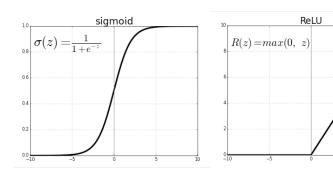
AlexNet Krizhevsky et al. 2012



- Trained on ImageNet dataset with 1.2M training images
- Rectified Linear Unit (ReLU) nonlinearity
- Max pooling
- GPU implementation
 - Trained on two GPUs for a week
- Dropout regularization
- Fully connected layers at the end

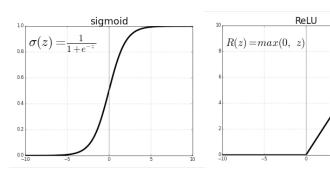
Why?

- Availability of large annotated data
- More layers
 - Capture more invariances
- More computing
 - Availability and affordability of GPUs
- Better regularization
 - Dropout
- New nonlinearities
 - Rectified Linear Unit (ReLU)
 - Parametric Rectified Linear Unit (PReLU)



Why?

- Availability of large annotated data
- More layers
 - Capture more invariances
- More computing
 - Availability and affordability of GPUs
- Better regularization
 - Dropout
- New nonlinearities
 - Rectified Linear Unit (ReLU)
 - Parametric Rectified Linear Unit (PReLU)

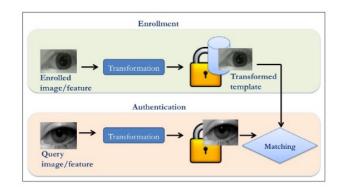


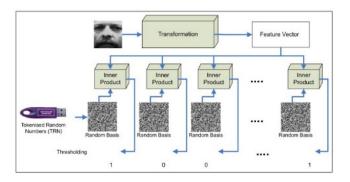
Large Datasets

- Collecting and annotating datasets
 - Expensive
 - Labor intensive
 - User privacy issues
 - GDPR: General Data Protection Regulation
 - HIPAA: Health Insurance Portability and Accountability Act, 1996
 - SHIELD: Stop Hacks and Improve Electronic Data Security Act, Jan 1 2019
 - PCI: Payment Card Industry Data Security Standard, 2004
 - IRB: Institutional Review Board

Protecting User Privacy

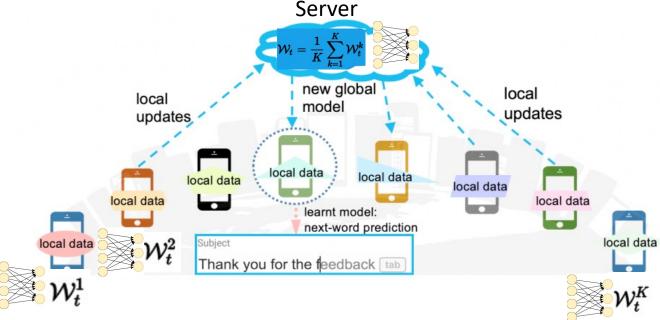
- Data privacy (protect the data)
 - Cancelable biometrics
 - Modify data through revocable and non-invertible transformations
 - BioHashing
 - Random projections are used to generate templates
 - Differential privacy
 - An algorithm is differentially private if its behavior hardly changes when a single individual joins or leaves the dataset
 - Hide unique samples (add noise to data)
 - Homomorphic encryption
 - Perform calculations on encrypted data
- Federated learning (build protection into the models)
 - Machine learning on decentralized data
 - Communication-efficient learning of deep networks from decentralized data, AISTATS 2017, McMahan et al. (Google)





V. M. Patel, N. K. Ratha and R. Chellappa, "Cancelable Biometrics: A review," in IEEE Signal Processing Magazine, vol. 32, no. 5, pp. 54-65, Sept. 2015.

Federated Learning - FedAvg



- Different users (clients) collaboratively learn a machine learning model with the help of a server
- Local training
 - Users locally compute training parameters and send them to the server
- Model aggregating
 - The server performs secure aggregation over the uploaded parameters from different users without learning local information
- Parameters broadcasting
 - The server broadcasts the aggregated parameters to the users
- Model updating
 - All users update their respective models with aggregated parameters and test the performance of the updated models

Federated Learning - Applications

- Learning over smart phones
 - Mobile-based biometrics applications
 - Active authentication
- Learning across organizations
 - Multi-institutional collaboration
- Internet of things
 - Wearable devices, autonomous vehicles, smart homes, ...

Federated Learning - Applications

- Next word prediction (Google)
 - Federated Learning for Mobile Keyboard Prediction, Hard et al., 2018
- Speaker recognition (Apple Siri)
 - QuickType (Apple's personalized keyboard)

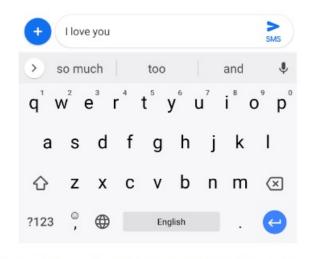


Fig. 1. Next word predictions in Gboard. Based on the context "I love you", the keyboard predicts "and", "too", and "so much".

Technology Review

Artificial intelligence / Machine learning

How Apple personalizes Siri without hoovering up your data

The tech giant is using privacy-preserving machine learning to improve its voice assistant while keeping your data on your phone.

by **Karen Hao** December 11, 2019

Federated Learning - Challenges

Communication

- Federated networks are comprised of a massive number of devices which causes communication in the network to be slower than local computations (i.e. expensive communication)
- Need communication-efficient methods that iteratively send model updates as part of the training process

Systems heterogeneity

- Storage, computational, and communication capabilities of each device in federated networks may differ due to variability in hardware (CPU, memory), network connectivity (3G, 4G, 5G, wifi), and power (battery level)
- Stragglers and fault tolerance significantly more prevalent

Non-IID data

- Devices frequently generate and collect data in a non-identically distributed manner across the network.
- Unbalanced data
- Increases the likelihood of stragglers, and may add complexity in terms of modeling, analysis, and evaluation

Privacy issues

Federated Learning – Privacy Issues

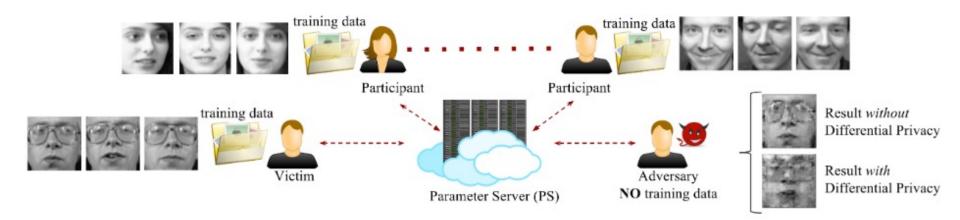


Figure 7: Collaborative deep learning with 41 participants. All 40 honest users train their respective models on distinct faces. The adversary has no local data. The GAN on the adversary's device is able to reconstruct the face stored on the victim's device (even when DP is enabled).



Deep Models Under the GAN: Information Leakage from Collaborative Deep Learning, Hitaj et al., ACM CCS'17

Federated Learning with Differential Privacy

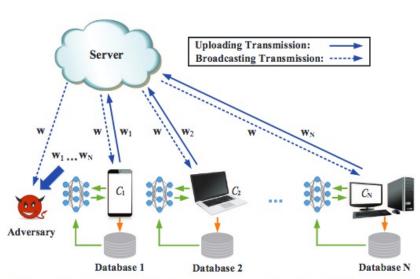


Figure 1: A FL training model with hidden adversaries who can eavesdrop trained parameters from both the clients and the server.

```
Algorithm 1: Noising before Aggregation FL
    Data: T, \mathbf{w}^{(0)}, \mu, \epsilon and \delta
 1 Initialization: t = 1 and \mathbf{w}_{i}^{(0)} = \mathbf{w}^{(0)}, \forall i
 2 while t \leq T do
          Local training process:
           while C_i \in \{C_1, C_2, \dots, C_N\} do
                 Update the local parameters \mathbf{w}_{i}^{(t)} as
                   \mathbf{w}_i^{(t)} = \arg\min_{\mathbf{w}} \left( F_i(\mathbf{w}_i) + \frac{\mu}{2} \|\mathbf{w}_i - \mathbf{w}^{(t-1)}\|^2 \right)
                 Clip the local parameters
 7
                  \mathbf{w}_{i}^{(t)} = \mathbf{w}_{i}^{(t)} / \max\left(1, \frac{\|\mathbf{w}_{i}^{(t)}\|}{C}\right)
                 Add noise and upload parameters
 8
                  \widetilde{\mathbf{w}}_{i}^{(t)} = \mathbf{w}_{i}^{(t)} + \mathbf{n}_{i}^{(t)}
           Model aggregating process:
 9
           Update the global parameters \mathbf{w}^{(t)} as
10
                  \mathbf{w}^{(t)} = \sum_{i=1}^{N} p_i \widetilde{\mathbf{w}}_i^{(t)}
11
           The server broadcasts global noised parameters
12
                   \widetilde{\mathbf{w}}^{(t)} = \mathbf{w}^{(t)} + \mathbf{n}_{D}^{(t)}
13
          Local testing process:
14
          while C_i \in \{C_1, C_2, \dots, C_N\} do
15
                 Test the aggregating parameters \widetilde{\mathbf{w}}^{(t)} using local
16
                   dataset
    Result: \widetilde{\mathbf{w}}^{(T)}
```

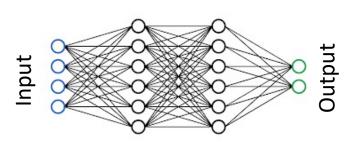
K. Wei et al., "Federated Learning With Differential Privacy: Algorithms and Performance Analysis," in IEEE Transactions on Information Forensics and Security, vol. 15, pp. 3454-3469, 2020.

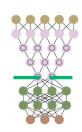
Federated Learning with Differential Privacy

Three key properties

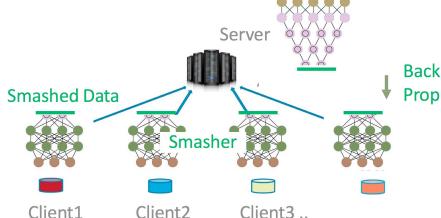
- There is a tradeoff between convergence performance and privacy protection levels, i.e., better convergence performance leads to a lower protection level
- Given a fixed privacy protection level, increasing the number N of overall clients participating in FL can improve the convergence performance
- There is an optimal number aggregation times (communication rounds) in terms of convergence performance for a given protection level

Split Learning Network (SplitNN)





b2. Split Learning



- Each client trains a partial deep network up to a specific layer (cut layer)
- Outputs at the cut layer are sent to another entity (server) which completes the rest of the training
- The gradients are now back propagated again from its last layer until the cut layer in a similar fashion
- The gradients at the cut layer are sent back to client centers
- This process is continued until the distributed split learning network is trained
- Computational, communication, and memory efficient
- Large number of clients: Split learning shows positive results

Gupta, Otkrist and Raskar, Ramesh, *Distributed learning* of deep neural network over multiple agents, Journal of Network and Computer Applications, Vol.116, pp.1–8, 2018.

https://splitlearning.github.io/

Image credit: Raskar MIT


Federated Learning - Tools

- OpenMind (<u>www.openmined.org</u>)
 - An open-source community whose goal is to make the world more privacy-preserving by lowering the barrier-toentry to private AI technologies.
- PySyft: Python library for secure and private Deep Learning
 - https://github.com/OpenMined/PySyft)
- TensorFlow Federated
 - Machine learning on decentralized data
 - https://www.tensorflow.org/federated
- Federated-Learning (PyTorch)
 - https://github.com/AshwinRJ/Federated-Learning-PyTorch

Applications

- Face presentation attack detection
 - Multi-institutional collaboration
- Mobile-based active authentication
 - Learning over smart phones
- Thermal to visible face synthesis

Federated Face Presentation Attack Detection (FedPAD)



Marcel et al.

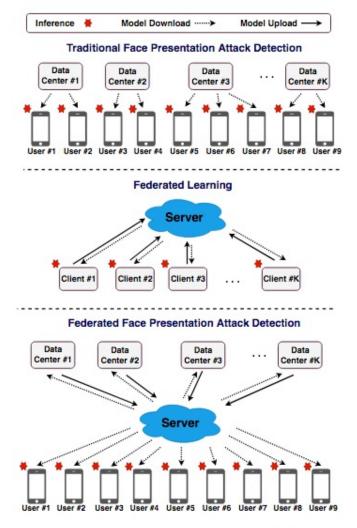
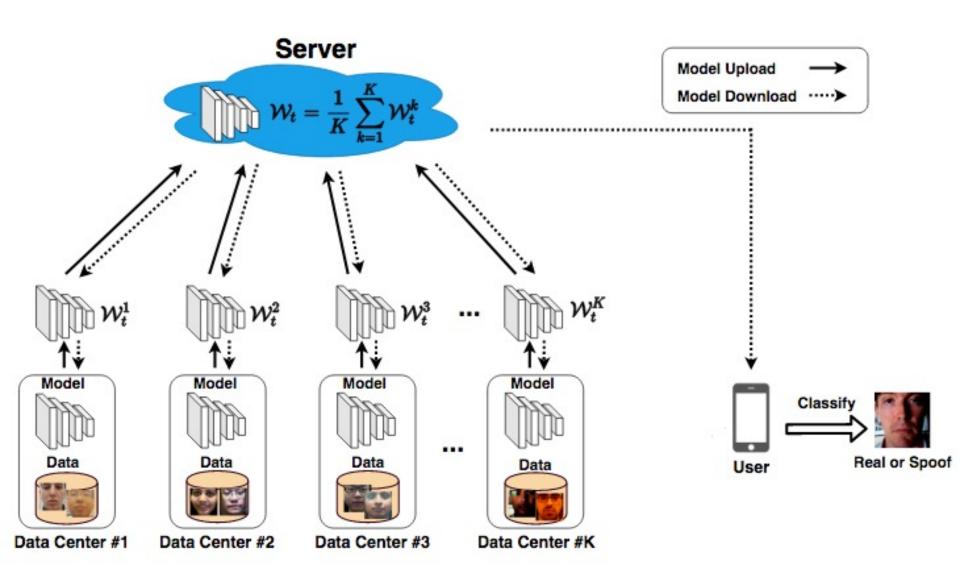


Figure 1. Comparison between fPAD (top), traditional federated learning (middle) and the proposed FedPAD (bottom). FedPAD can be a regarded as a special case of traditional federated learning.

Shao et al, FG 2021 https://arxiv.org/pdf/2005.14638.pdf

FedPAD Framework



Shao et al, 2020 https://arxiv.org/pdf/2005.14638.pdf

FedPAD Data



Table 1. Comparison of seven experimental datasets.

Dataset	Extra light	Complex background	Attack type	Display devices
C No Yes		Printed photo Cut photo Replayed video	iPad	
I	Yes	Yes	Printed photo Display photo Replayed video	iPhone 3GS iPad
M	No	Yes	Printed photo Replayed video	iPad Air iPhone 5S
0	Yes	No	Printed photo Display photo Replayed video	Dell 1905FP Macbook Retina
S	Yes	Yes	Printed photo Display photo Replayed video	Dell 1905FP iPad Pro iPhone 7 Galaxy S8 Asus MB168B
3	No	No	Thatsmyface 3D mask	Kinect
Н	Yes	Yes	Thatsmyface 3D mask REAL-f mask	MV-U3B

FedPAD Results

Table 2. Comparison with models trained by data from single data center and various data centers.

Methods	Data Centers	User	HTER (%)	EER (%)	AUC (%)	Avg. HTER	Avg. EER	Avg. AUC
	0	M	41.29	37.42	67.93			
	C	M	27.09	24.69	82.91			
	I	M	49.05	20.04	85.89		8	
	O	C	31.33	34.73	73.19			
Single	M	C	39.80	40.67	66.58			
	I	C	49.25	47.11	55.41	36.43	34.31	70.26
	O	I	42.21	43.05	54.16	30.43	34.31	70.36
	C	I	45.99	48.55	51.24			
	M	I	48.50	33.70	66.29			
	M	0	29.80	24.12	84.86			
	C	0	33.97	21.24	84.33			
	I	O	46.95	35.16	71.58			
	O&C&I	M	34.42	23.26	81.67		31.29	73.89
Eugad	O&M&I	C	38.32	38.31	67.93	25.75		
Fused	O&C&M	I	42.21	41.36	59.72	35.75		
	I&C&M	0	28.04	22.24	86.24			
	O&C&I	M	19.45	17.43	90.24			
0	O&M&I	C	42.27	36.95	70.49	22.17	20.04	50.51
Ours	O&C&M	I	32.53	26.54	73.58	32.17	28.84	76.51
	I&C&M	O	34.44	34.45	71.74			
	O&C&I	M	21.80	17.18	90.96			
All	O&M&I	C	29.46	31.54	76.29	27.26	25.00	00.45
(Upper Bound)	O&C&M	I	30.57	25.71	72.21	27.26	25.09	80.42
State of	I&C&M	O	27.22	25.91	82.21			

Single: Obtain a trained model from one data center.

Fused: Obtain multiple trained models from several data centers and fuse their prediction scores during inference **Ours**: Performance of a trained model is evaluated against a dataset that has not been observed during training **All**: Model is trained with data from all available data centers (not privacy preserving)

FedPAD Results

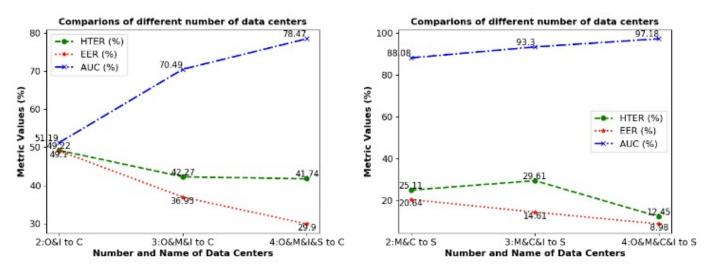


Figure 5. Comparison of different number of data centers.

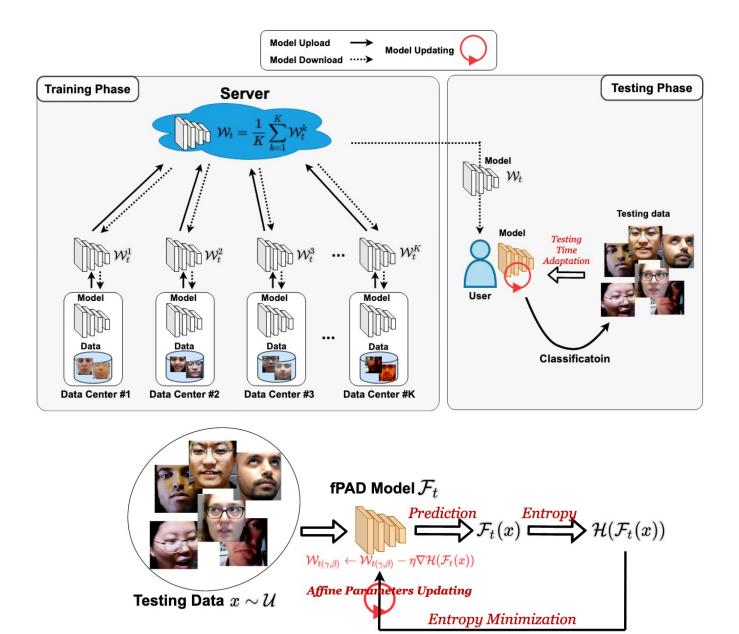
Table 3. Effect of using different types of spoof attacks

Methods	Data Centers	User	HTER (%)	EER (%)	AUC (%)
Single	I (Print)	M (Print, Video)	38.82	33.63	72.46
Single	O (Video)	M (Print, Video)	35.76	28.55	78.86
Fused	I (Print) & O (video)	M (Print, Video)	35.22	25.56	81.54
Ours	I (Print) & O (video)	M (Print, Video)	30.51	26.10	84.82

Table 4. Impact of adding data centers with diverse attacks

Data Centers	User	HTER (%)	EER (%)	AUC (%)
O&C&I&M (2D)	H (3D)	47.02	18.31	85.06
O&C&I&M (2D)&3 (3D)	H (3D)	34.70	14.20	92.35

Test-Time Adaptive FedPAD

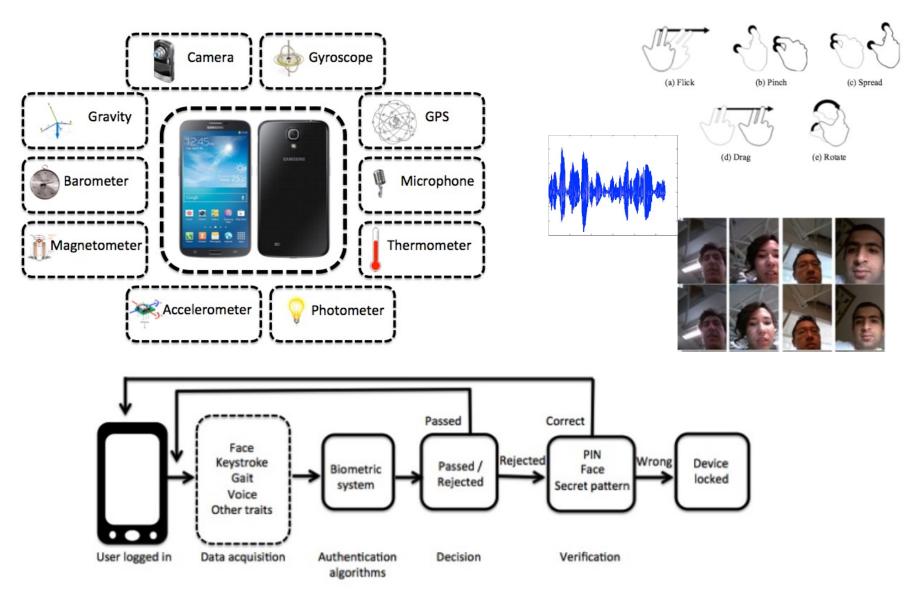


Test-Time Adaptive FedPAD Results

COMPARISON WITH MODELS TRAINED BY DATA FROM SINGLE DATA CENTER AND VARIOUS DATA CENTERS.

Methods	Data Centers	User	HTER (%)	EER (%)	AUC (%)	Avg. HTER	Avg. EER	Avg. AUC
	0	M	41.29	37.42	67.93			
	C	M	27.09	24.69	82.91			
	I	M	49.05	20.04	85.89			
	О	C	31.33	34.73	73.19			
	M	C	39.80	40.67	66.58			
Single	I	C	49.25	47.11	55.41	41.61	36.66	67.07
Single	О	I	42.21	43.05	54.16	41.01	30.00	07.07
	C	I	45.99	48.55	51.24			
	M	I	48.50	33.70	66.29			
	M	О	29.80	24.12	84.86			
	C	О	33.97	21.24	84.33			
	I	0	46.95	35.16	71.58			
	O&C&I	M	34.42	23.26	81.67		31.29	
Fused	O&M&I	C	38.32	38.31	67.93	35.75		73.89
ruseu	O&C&M	I	42.21	41.36	59.72	33.73		
	I&C&M	О	28.04	22.24	86.24			
	O&C&I	M	19.45	17.43	90.24			
FedPAD	O&M&I	C	42.27	36.95	70.49	32.17	28.84	76.51
reurad	O&C&M	I	32.53	26.54	73.58	32.17		
	I&C&M	О	34.44	34.45	71.74			
	O&C&I	M	21.80	17.18	90.96			
All	O&M&I	C	29.46	31.54	76.29	27.26	25.09	90.42
All	O&C&M	I	30.57	25.71	72.21	27.20	23.09	80.42
	I&C&M	О	27.22	25.91	82.21			
2	O&C&I	M	14.70	16.64	90.57			
Ours	O&M&I	C	26.33	29.75	77.77	23.18	23.88	83.40
Ours	O&C&M	I	28.61	26.04	82.07	23.10	23.00	03.40
o <u> </u>	I&C&M	О	23.09	23.09	83.21			

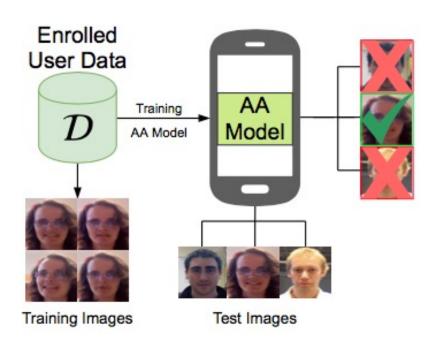
Active Authentication (AA)

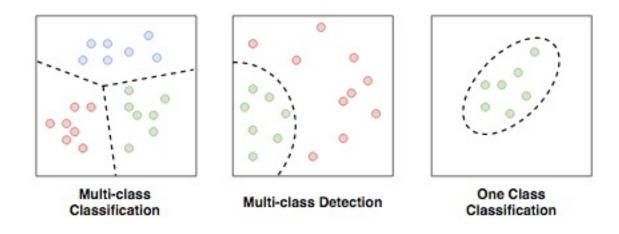


V. M. Patel, R. Chellappa, D. Chandra and B. Barbello, "Continuous User Authentication on Mobile Devices: Recent progress and remaining challenges," in IEEE Signal Processing Magazine, vol. 33, no. 4, pp. 49-61, July 2016.



AA - OCC Problem





Federated AA Framework

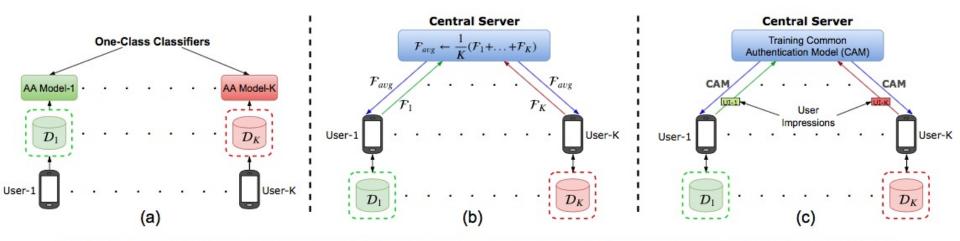
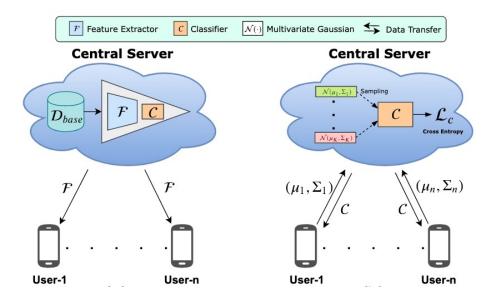


Figure 2. Active authentication based on (a) One class classification, (b) Federated Averaging, and (c) Proposed Method.



Federated AA

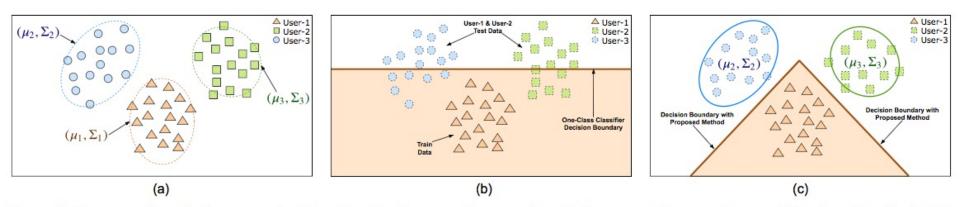



Figure 5. Toy example with three users to show the effectiveness of proposed method compared to one-class modeling based methods. (a) Feature space location (mean μ_i) and shape (variance Σ_i) estimated for each user. (b) Modeling as a one-class classification problem to learn a decision boundary for user-1. When such a model is tested there are many samples from user-2 and user-3 that are mis-classified as user-1. (c) Learning decision boundary using proposed method to train the authentication model for user-1 using user-1, user-2 and user-3's mean and variance. This model does not make the same mistake of mis-classifying user-2 and user-3 data as user-1 similar to one-class based method. As visible from the figure, the learned decision boundary is also better in comparison to one-class method.

Federated AA - Results







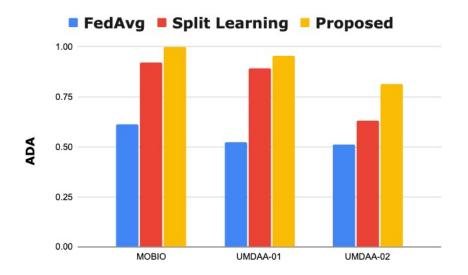
(b) UMDAA-01

(c) UMDAA-02


Table 1. Performance comparison with state-of-the-art active authentication methods evaluated in terms of average detection accuracy. The best performing method for each dataset is shown in bold fonts.

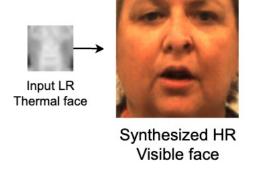
	1SVM	k1SVM	SVDD	kSVDD	kNFST	1vSet	1MPM	DMPM	OC-ACNN	Proposed
MOBIO	0.632	0.748	0.582	0.763	0.560	0.670	0.768	0.825	0.938	0.998
MOBIO	(0.004)	(0.004)	(0.007)	(0.013)	(0.003)	(0.005)	(0.003)	(0.007)	(0.005)	(0.003)
UMDAA-01	0.622	0.731	0.615	0.701	0.567	0.593	0.816	0.869	0.891	0.954
UMDAA-01	(0.002)	(0.009)	(0.018)	(0.009)	(0.012)	(0.017)	(0.003)	(0.001)	(0.002)	(0.005)
UMDAA-02	0.614	0.649	0.515	0.550	0.556	0.538	0.722	0.760	0.735	0.813
UMDAA-02	(0.008)	(0.004)	(0.007)	(0.007)	(0.003)	(0.003)	(0.006)	(0.007)	(0.009)	(0.006)

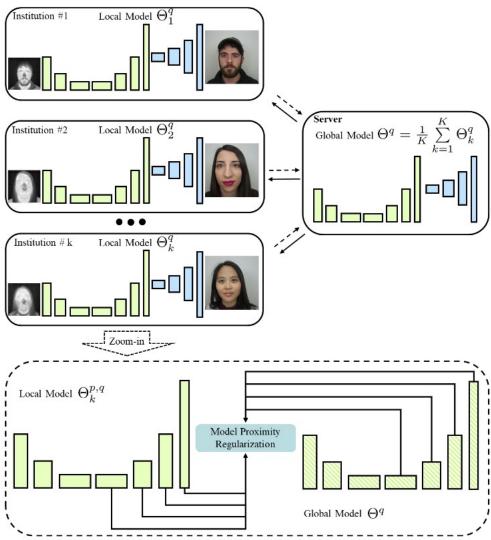
Federated AA - Results




Federated Thermal to Visible Synthesis







Federated Thermal to Visible Synthesis Results



 $128 \rightarrow 512$

Federated Thermal to Visible Synthesis Results

Table 2. Verification results on the VIS-TH dataset.

Method	Rank-1	VR@FAR=1%	VR@FAR=0.1%
LightCNN [60]	30.48	8.57	2.86
Pixel2Pixel [19]	15.24	2.21	0.07
HiFaceGAN [62]	44.76	10.95	2.86
GANVFS [67]	18.11	7.29	1.90
SAGAN [6]	63.33	23.81	<u>17.62</u>
AxialGAN [18]	<u>66.67</u>	<u>24.76</u>	13.81
VPGAN (ours)	76.67	45.71	20.00

Table 3. Image quality results on the ARL-VTF dataset.

Methods	LPIPS↓	NIQE↓	Deg.↑	PSNR↑	SSIM↑
TH	0.6721	10.176	42.34	5.63	0.2940
Pixel2Pixel [19]	0.2038	6.298	70.67	19.46	0.7759
HiFaceGAN [62]	0.2166	7.274	70.11	19.67	0.7954
GANVFS [67]	0.2433	6.679	67.26	19.76	0.7511
SAGAN [6]	0.1925	<u>6.155</u>	71.12	20.11	0.7772
AxialGAN [18]	0.1998	6.223	69.75	<u>20.17</u>	0.7770
VPGAN (ours)	0.1713	6.059	72.00	20.29	0.7883

Table 4. Verification results on the ARL-VTF dataset.

Method	Rank-1	VR@FAR=1%	VR@FAR=0.1%
LightCNN [60]	11.07	9.24	4.57
Pixel2Pixel [19]	70.96	56.35	33.60
HiFaceGAN [62]	70.15	56.65	32.18
GANVFS [67]	70.76	45.99	22.03
SAGAN [6]	71.16	54.11	38.07
AxialGAN [18]	71.57	<u>57.16</u>	37.36
VPGAN (ours)	74.16	59.96	41.27

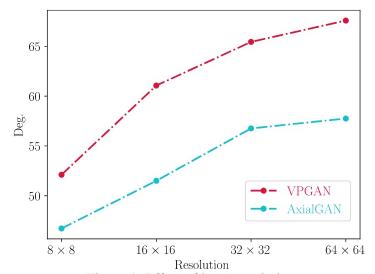


Figure 1. Effect of input resolution

Summary

- Federated learning promises to be an active area of research
- Open problems
 - Domain adaptive FL methods
 - Benchmarks
 - Unsupervised and semi-supervised FL
 - Privacy preserving FL methods
 - Novel FL models for biometrics and surveillance applications

Acknowledgments























More Information,



Vision and Image Understanding (VIU) Lab @JHU

https://engineering.jhu.edu/vpatel36/

Thank You!